



# **Hackney Carriage Vehicle Conditions Consultation: Summary report**

This report was created on Monday 25 June 2018 at 08:42.

The consultation ran from 14/05/2018 to 24/06/2018.

## **Contents**

Question 1: What is your name?	1
Name	1
Question 2: What is your email address?	1
Email	1
Question 3: What is your organisation?	1
Organisation	1
Question 4: Were you aware that Hackney Carriage Vehicles had specific conditions attached to their licences?	2
Were you aware that Hackney Carriage Vehicles had specific conditions attached to their licences?	2
Question 5: Do you think the City Council should arrange the meter test or allow the proprietor of the vehicle to make arrangemen	ts 2
for it to be calibrated/tested at some time during the life of the vehicle licence?	
Who should arrange the meter test?	2
Please give reasons for your answer:	2
Question 6: Do you think the proposed conditions go far enough to ensure the safety of the public?	2
Do proposed conditions go far enough to ensure the safety of the public?	2
Question 7: Are there any specific conditions you would like to see added?	2
Are there any specific conditions you would like to see added?	2
Question 8: Are there any specific conditions you think should be removed?	3
Are there any specific conditions you think should be removed?	3
Question 9: Are there any specific conditions you think should be amended?	3
Are there any specific conditions you think should be amended?	3
Question 10: Do you have any further comments you wish to make in regard to the proposed conditions?	3
Do you have any further comments you wish to make in regard to the proposed conditions?	3
Question 11: Are you a	3
Respondent	3
Question 12: How old are you?	4
Age	4
Question 13: What is your sex?	5
Gender	5
Question 14: Do you have any physical or mental health conditions or illnesses lasting or expected to last for 12 months or more?	5
Physical or mental health conditions or illnesses	5
Question 15: What is your ethnic group?	6
Ethnicity	6
Question 16: What is your sexual orientation?	6
Sexual Orientation	6
Question 17: What is your religion or belief?	7
Religion	7

# Question 1: What is your name?

#### Name

There were 19 responses to this part of the question.

## Question 2: What is your email address?

#### Email

There were 17 responses to this part of the question.

## Question 3: What is your organisation?

#### Organisation

There were 15 responses to this part of the question.









## Question 4: Were you aware that Hackney Carriage Vehicles had specific conditions attached to their licences?


Were you aware that Hackney Carriage Vehicles had specific conditions attached to their licences?



Option	Total	Percent
Yes	18	78.26%
No	5	21.74%
Not Answered	0	0%

Question 5: Do you think the City Council should arrange the meter test or allow the proprietor of the vehicle to make arrangements for it to be calibrated/tested at some time during the life of the vehicle licence?

#### Who should arrange the meter test?



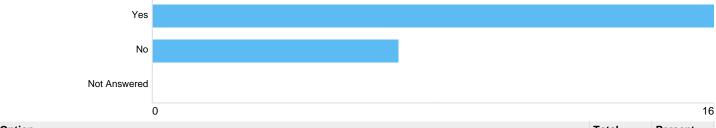
Option	Total	Percent
Council Testing	14	60.87%
Owner Testing	9	39.13%
Not Answered	0	0%

## Please give reasons for your answer:

There were 17 responses to this part of the question.

# Question 6: Do you think the proposed conditions go far enough to ensure the safety of the public?

Do proposed conditions go far enough to ensure the safety of the public?



Option	Total	Percent
Yes	16	69.57%
No	7	30.43%
Not Answered	0	0%

## Question 7: Are there any specific conditions you would like to see added?

Are there any specific conditions you would like to see added?

There were 16 responses to this part of the question.





## Question 8: Are there any specific conditions you think should be removed?

Are there any specific conditions you think should be removed?

There were 6 responses to this part of the question.

## Question 9: Are there any specific conditions you think should be amended?

Are there any specific conditions you think should be amended?

There were 4 responses to this part of the question.

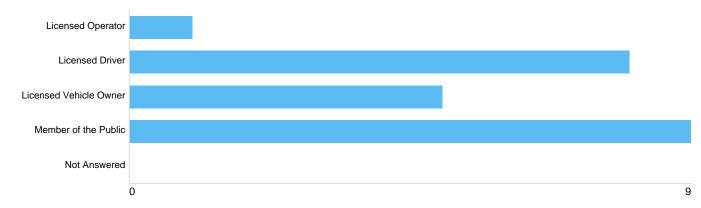
## Question 10: Do you have any further comments you wish to make in regard to the proposed conditions?

Do you have any further comments you wish to make in regard to the proposed conditions?

There were **9** responses to this part of the question.

## Question 11: Are you a

#### Respondent





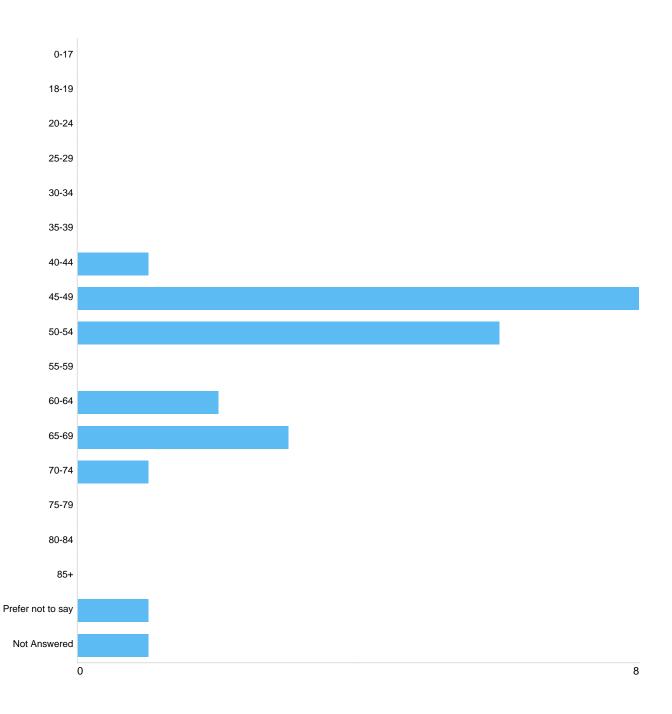




Option	Total	Percent
Licensed Operator	1	4.35%
Licensed Driver	8	34.78%
Licensed Vehicle Owner	5	21.74%
Member of the Public	9	39.13%
Not Answered	0	0%

# Question 12: How old are you?

## Age











Option	Total	Percent
0-17	0	0%
18-19	0	0%
20-24	0	0%
25-29	0	0%
30-34	0	0%
35-39	0	0%
40-44	1	4.35%
45-49	8	34.78%
50-54	6	26.09%
55-59	0	0%
60-64	2	8.70%
65-69	3	13.04%
70-74	1	4.35%
75-79	0	0%
80-84	0	0%
85 <b>+</b>	0	0%
Prefer not to say	1	4.35%
Not Answered	1	4.35%

# Question 13: What is your sex?

## Gender



Option	Total	Percent
Female	4	17.39%
Male	18	78.26%
Not Answered	1	4.35%

# Question 14: Do you have any physical or mental health conditions or illnesses lasting or expected to last for 12 months or more?

## Physical or mental health conditions or illnesses





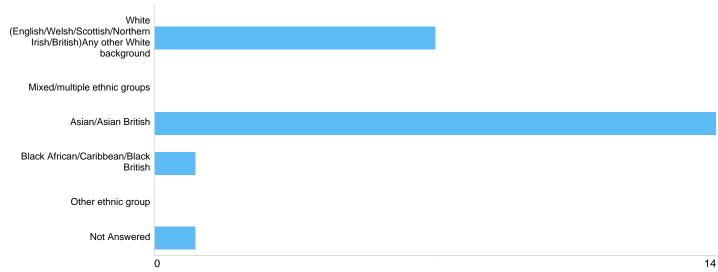




Option	Total	Percent
Yes	3	13.04%
No	17	73.91%
Prefer not to say	3	13.04%
Not Answered	0	0%

# Question 15: What is your ethnic group?

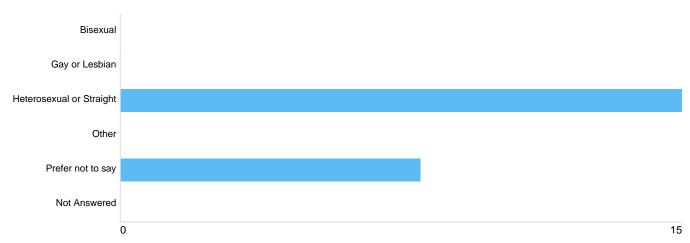
## Ethnicity



Option	Total	Percent
White (English/Welsh/Scottish/Northern Irish/British)Any other White background	7	30.43%
Mixed/multiple ethnic groups	0	0%
Asian/Asian British	14	60.87%
Black African/Caribbean/Black British	1	4.35%
Other ethnic group	0	0%
Not Answered	1	4.35%

# Question 16: What is your sexual orientation?

#### Sexual Orientation





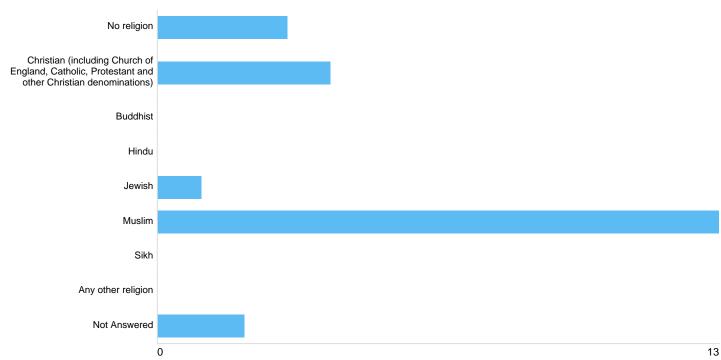




Option	Total	Percent
Bisexual	0	0%
Gay or Lesbian	0	0%
Heterosexual or Straight	15	65.22%
Other	0	0%
Prefer not to say	8	34.78%
Not Answered	0	0%

# Question 17: What is your religion or belief?

# Religion



•		
Option	Total	Percent
No religion	3	13.04%
Christian (including Church of England, Catholic, Protestant and other Christian denominations)	4	17.39%
Buddhist	0	0%
Hindu	0	0%
Jewish	1	4.35%
Muslim	13	56.52%
Sikh	0	0%
Any other religion	0	0%
Not Answered	2	8.70%