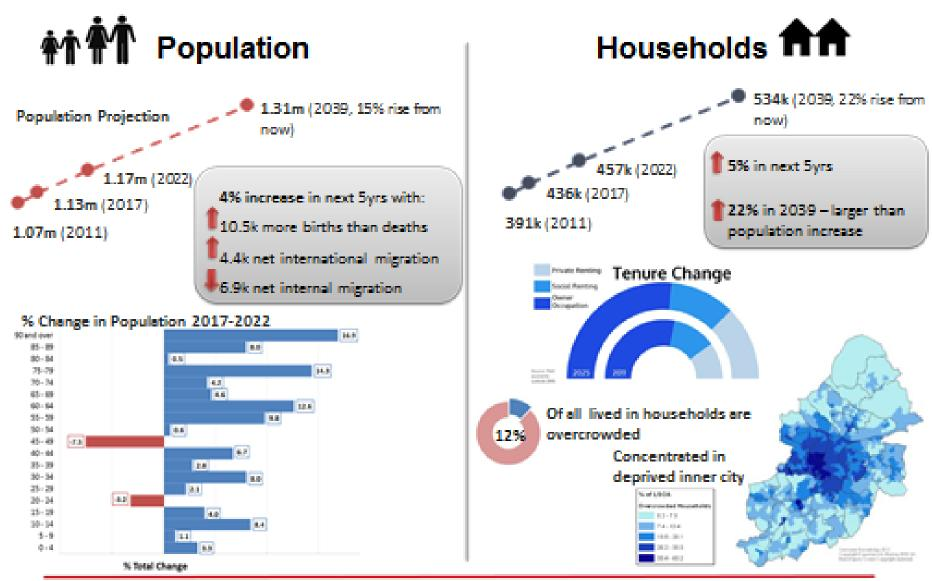


#### Presentation to Health and Wellbeing Board February 2018

### Birmingham Place Based Plan

Professor Graeme Betts Interim Corporate Director Adult Social Care and Health Birmingham City Council

District Clusters Central East North South West Perry Barr Erdington	ے ج ر	0	ur Ge	eogr	aphy	
					Population	Registered
	~~~	Parlimentary		District	(MYE	Population
Hodge Hill		Constituency	(MYE 2016)	Cluster	2016)	(2017)*
Ladywood Ladywood	5	Sutton Coldfield Erdington	94,743 101,642	North	196,385	241270
Chin - 2 /		Perry Barr	111,118			
		Ladywood	142,606	West	253,724	238269
Edgbaston		Hodge Hill	128,774			
		Yardley	112,234	East	241,008	253078
Hall Green		Hall Green	119,609	I		
	i	Selly Oak	107,081	Central	226,690	334218
		Edgbaston	103 305	Couth	206 762	220059
Selly Oak		Northfield	103,457	South	206,762	239958
		Total	1,124,569	Total	1,124,569	1,306,793
Northfield					gistered to p	
© Crown copyright and database rights 2017 Ordnance Survey 100021326.			lo	cated with	in each distr	ict cluster

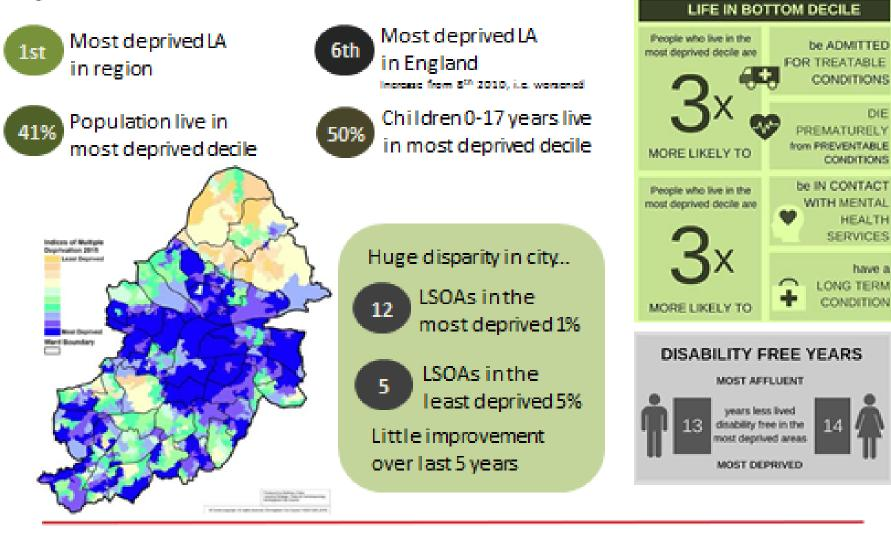


#### Sources

- Population: ONS Population Estimates Mid-2016; ONS Population Projections 2014
- Households: ONS Household Projections 2014, DOLG (2016)
- Childhood Obesity: National Child Measurement Programme (NCNP), 2015-16 school year, Nov 2016
- Overcrowding: Census 2011
- Tenure Change: PWC economic outlook: 2015 (Graphics by Strategy & research Team, BCC)



#### Deprivation



#### Sources

Index of Multiple Deprivation 2015 (DCLG) & ONS Population Estimates Mid-2015

 Life in bottom decile / disability free years: Hard Edge Report; Public Health England Life Expectancy Segment Tool, BCC Public Health (Graphics, Cerva, The Noun Project)



#### Health in Birmingham



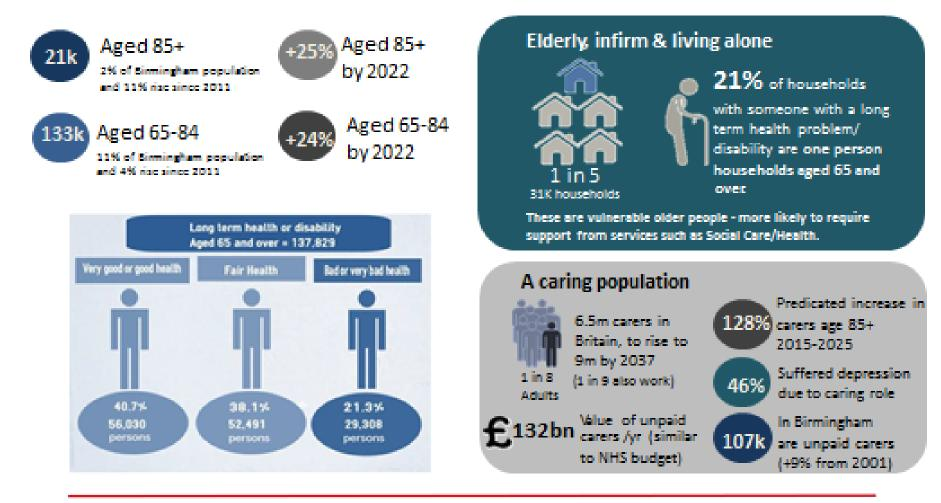
Birmingham Life Expe (rearse: OhS mentelly)	ctancy 2013	-2015	CryConsi				
10.6 years Male Life Expectancy Gap							
P 70 - 0 - 0 - 0 - 0 - 0 - 0 - 0 - 0 - 0							
TO YEARS							
<b>二</b> 3次岁	INACTIVITY	Birmingham	National				
Adult Physical Activity	Female	38.4%	31.5%				
30mins/wk	Male	24.9%	23.8%				
30%	White British	32.7%	27.5%				
(36% national)	BAME	30.4%	28.0%				

#### Source

- Life Expectancy 2013-15 BCC Public Health, June 2017 (Graphica, Canva, The Noun Project)
- At risk and vulnerable Public Health England Life Expectancy Segment Tool, BCC Public Health (Graphics, Canva, The Noun Project)
- Adult Physical Activity -Sport England Active People Survey 10, 2016
- Inactivity Sport England 2015-2015
- Preventable cardiovascular disease Public Health Outcome Framework 2012-15, BCCPublic Health (Graphics, Cariva, The Noun Project)



#### An ageing population



Sources

- Population Age: ONS Population Estimates Mid-2016 (Genus 2011 to calculate 2011-2017 change)
- Long term health ordisability: Census 2011.
- A caring population: Garara UK website (based on Garasa 2011 and their own research)



# **Our Ambition**

To enable citizens of Birmingham to lead happy, healthy and independent lives within their own homes and communities by:

- Building supportive responsive communities
- Delivering high quality, integrated place based services
- Personalising services and promoting choice
  Create a coherent plan across the STP footprint which draws on work from Solihull and West Birmingham



### **Our Priority Groups**

• Older People

• Adults with multiple complex needs

• Carers



# Building supportive, responsive local communities

- Implementing neighbourhood networks model to include community catalysts
- Co-ordinated investment in voluntary and community sector services
- Implementing social prescribing
- Local support services for carers



### **Integrated Place Based Services**





# **Choice, Control and Personalisation**

- Advice and information
- Market shaping and development
- Housing options
- Assistive technology
- Day opportunities
- Personal budgets and direct payments
- Devolving budgets to the locality level



# **Key Outcomes**

- Enhance self reported quality of life measure for the priority groups
- Increase number of citizens with care needs living in their own home
- Increase take up of personal budgets
- Decrease demand for statutory services



# **Priority Actions**

- Develop Birmingham Place Based Strategy for consideration by the STP Board in April 2018
- Commence implementation of locality based model commissioning and delivery for adult social care– April 2018
- Develop 4 locality based multi-disciplinary HUBs July 2018
- Implement putting prevention first strategy to include commissioning of neighbourhood network leads – June 2018





Lead Officer Pip Mayo Head of Commissioning, Adult Social Care and Health pip.mayo@birmingham.gov.uk 07881 358 470